

717976 2014-19* GM 1500 4.3L & 5.3L ENGINE

OVERVIEW:

1. Take a moment to read and understand these instructions before installing your Flowmaster performance system.

NOTE: Please inventory all parts now before continuing and if necessary, report any missing items to our tech line. This will avoid potentially stranding your vehicle until any missing replacement parts arrive.

ITM#	PART #	DESCRIPTION	QTY.
1	70006-570	FFX Muffler	1
N/A	PK1072	Hardware Package includes:	1
2	MC234BS	2¾" Stainless Band Clamp	1
3	HW503	½" Hanger Keeper	2

REMOVE STOCK EXHAUST SYSTEM:

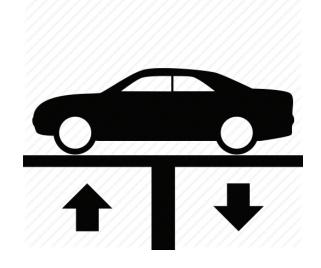
Raise vehicle up on a hoist or rack to working height. If you don't have access to a hoist or rack, support vehicle with jack stands.

WARNING:

Avoid serious burns! Allow your vehicle time to cool completely before touching any factory engine components.

To ease preparation and installation of your new kit:

- Apply penetrating lubricant to mounts, bolts and clamps before you remove them.
- Use stands as necessary to support parts as you detach them from your vehicle and again as you install new parts.



Rev 05/03/22 Page 1 of 4

3. Cut inlet pipe at muffler inlet as shown for proper fitment of exhaust system. Then cut exhaust pipe at muffler exit and remove muffler from vehicle.



4. Dismount wire hangers (x3) from isolators and remove remaining tailpipe from vehicle.




INSTALL FLOWMASTER EXHAUST SYSTEM

5. Remove nuts from stock and Flowmaster clamps, apply anti-seize compound to bolts and re-install nuts.


NOTE: The image in this step is intended for illustrative purposes only and may or may not accurately reflect components included in your kit.



6. Place clamp (2) onto muffler (1) then connect it to inlet pipe, seating it 2" deep. Tighten clamp just enough to allow for adjustment.



- 7. Fit (x2) hanger keepers (3) onto each hanger.
- 8. Recommended: Secure slip-fit connections with a 1-inch tack weld then spray high-temp paint over each weld to prevent rust and premature corrosion.



Congratulations, the installation of your FLOWMASTER performance exhaust system is now complete!





717976 2014-19* GM 1500 4.3L & 5.3L ENGINE



